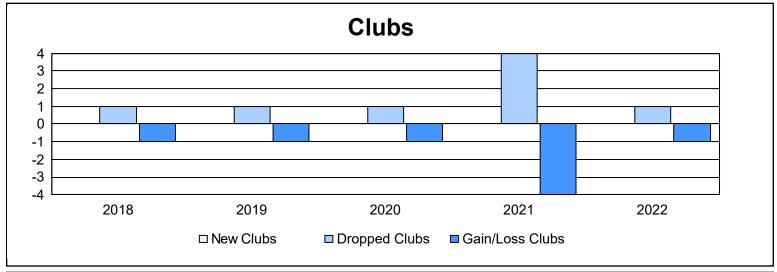
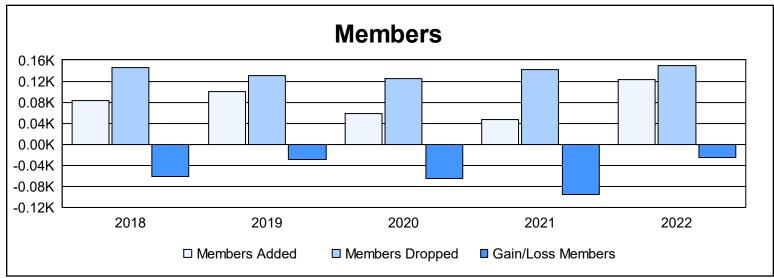
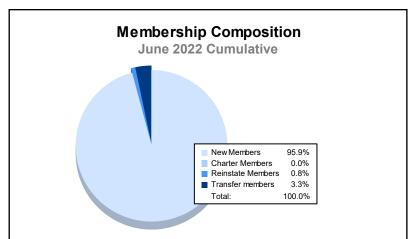
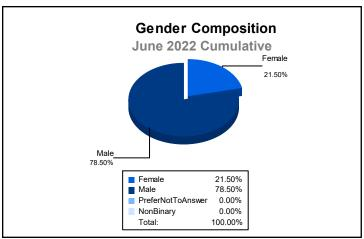
District 13 OH1 As of June 2022 Cumulative

| Year | New Clubs | Dropped Clubs | Gain/ Loss Clubs | New Members | Charter Members | Reinstate Members | Transfer Members | Total Member Added | Total Members Dropped | Gain/ Loss Members |
|-----------|--------------|------------------|------------------------|----------------|--------------------|----------------------|---------------------|--------------------------|-----------------------------|--------------------------|
| 2017-2018 | 0 | 1 | -1 | 80 | 0 | 0 | 3 | 83 | 145 | -62 |
| 2018-2019 | 0 | 1 | -1 | 96 | 0 | 2 | 3 | 101 | 131 | -30 |
| 2019-2020 | 0 | 1 | -1 | 53 | 0 | 5 | 1 | 59 | 124 | -65 |
| 2020-2021 | 0 | 4 | -4 | 36 | 3 | 4 | 3 | 46 | 141 | -95 |
| 2021-2022 | 0 | 1 | -1 | 118 | 0 | 1 | 4 | 123 | 149 | -26 |
| Average | 0 | 2 | -2 | 77 | 1 | 2 | 3 | 82 | 138 | -56 |









MBR0065 Page 2 of 2 6/8/2023 7:59:02AM